# Quasiharmonic model for ferroelectric transition in $^{18}\mbox{O-isotope}$ exchanged $\mbox{SrTiO}_3$

S. E. Mkam Tchouobiap\* and H. Mashiyama

Department of Physics, Graduate School of Science and Engineering,

Yamaquchi University, Yamaquchi 753-8512, Japan

(Dated: Received 20 November 2007)

# Abstract

By extending the quasiharmonic approximation to a quantum particle within a local potential of the double Morse type, a model describing the ferroelectric phase transition in SrTiO<sub>3</sub> induced by oxygen isotope replacement is developed. The theory uses the variational principle method at finite temperature with emphasis on the quantum effect manifested in zero-point vibration. The ferroelectric-paraelectric transition in SrTi( $^{16}O_{1-x}^{18}O_x$ )<sub>3</sub> is analyzed and the  $x-T_c$  phase diagram is compared with the experimental one in order to confirm the qualitative validity of the model. The quantum mechanical effect and the evolution of the ferroelectricity in SrTi( $^{16}O_{1-x}^{18}O_x$ )<sub>3</sub> are also demonstrated theoretically and the soft mode of SrTi( $^{16}O_{1-x}^{18}O_x$ )<sub>3</sub> shows a perfect softening at the ferroelectric phase transition for  $x \geq x_c \approx 0.32$ . Finally the study shows the importance of the mass of component ions and that isotope introduction has several effects even if the mass effect is predominant.

PACS numbers: 64.60.-i, 63.70.+h, 77.80.Bh, 77.84.Fa

<sup>\*</sup>Electronic address: h501hr@yamaguchi-u.ac.jp

# I. INTRODUCTION

The typical quantum paraelectric behavior [1] is well known for pure SrTiO<sub>3</sub> with  $^{16}$ O (abbreviated as STO16) below 40 K, because it keeps paraelectricity until T=0 K by the quantum fluctuation, which seems to depress the occurence of the ferroelectric order [2–6]. Also, ferroelectricity in SrTiO<sub>3</sub> doped with Ca<sup>2+</sup> ions or chemically equivalent (polar impurities) [7], or induced by an electric field [8], or uniaxial stress [9], has attracted unrivaled interest in the low temperature properties of this compound. Thus, the average mass of the A-site ion was found to be a determining factor for the evolution of ferroelectricity in SrTiO<sub>3</sub> and perovskite titanate compounds [10], suggesting the importance of mass balance between A and TiO<sub>3</sub>, i.e. the Last mode [11] in their evolution. It is the same for the Slater mode [12] (which is the vibrational relation of Ti and O<sub>3</sub>). Moreover, previous studies have suggested that an admixture of both two modes plays a role in the evolution of ferroelectricity in PbTiO<sub>3</sub> and BaTiO<sub>3</sub>, by increasing the nonlinear response of the vibrating system to the external field, which contributes to a softening of the modes [13].

Recently, an unexpected finding of isotope induced ferroelectricity in SrTiO<sub>3</sub> by the exchange of  $^{16}$ O in STO16 by its isotope  $^{18}$ O with the transition temperature  $T_c$  around 24 K for a maximum isotope exchange, corresponding to a broad dielectricity maximum, has renewed the interest in the quantum fluctuation dominated regime, suggesting the stabilisation of the ferroelectric phase [14]. Since then, many intensive experimental and theoretical studies have been carried out in order to understand well the phase transition mechanism and to elucidate the soft mode behaviour related to the quantum fluctuations of  $SrTi(^{16}O_{1-x}^{18}O_x)_3$  (hereafter, abbreviated as STO18-x and the fully substituted one SrTi<sup>18</sup>O<sub>3</sub> for x=1 as STO18), their occurrence phenomenon, the crystal structure of ferroelectric phase and so on. Behind the giant anomalous dielectricity associated to the appearence of the peak of the static dielectric constant as the concentration of the <sup>18</sup>O ions exceeds the critical concentration  $x_c = 0.33$  [14–17], the reproduction of observed x - T phase diagram, based on the 'multicomponent vector model' of Schneider et al if the 'critical quantum displacive limit' is assumed to be realised at  $x = x_c$ , has been performed and analyzed [18, 19]. On the other hand, microscopic observations of the soft TO phonon have recently been carry out on STO18-x by using neutron inelastic-scattering technique, showing essential dicrepancies with the expected characteristics of the TO phonon frequency  $\omega_0(T)$  [20].

Also, some observations by inelastic neutron scattering have reported that the transverse optic  $E_u$  soft mode in STO18 softens [21], but does not condense at  $T_c$ ; this independently of the concentration of <sup>18</sup>O within the resolution of the neutron scattering experiment and the same as in STO16 practically [20, 22]. Thus, the softening of the polar TO soft mode [23, 24] would not be the only mechanism driving the ferroelectric transition in STO18 as assumed so far. Some other mechanism must be present too. Accordingly, a nondisplacive phase transition mechanism has been suggested in STO18 [22, 25, 26]. But recently, Takesada *et al* have reported a successfully observation of the temperature dependence of the ferroelectric soft mode  $E_u$  in STO18 [27], not previously revealed by inelastic scattering [20, 22], in the extremely low frequency region, using a high resolution technique and an ultrastable optical cryostat. They have found perfect softening at the ferroelectric phase transition temperature  $T_c$  in the STO18 for the first time, and the mechanism of the ferrolectric phase transition is concluded to be an ideal displacive type associated to the Slater-type polar soft mode.

Amongst other things, in spite of all these studies, the nature of the ferroelectric phase transition induced by the exchange of oxygen  $^{16}$ O by its isotope  $^{18}$ O and the low temperature ferroelectric state thus obtained still remains controversial. This is manifested in both theoretical and experimental works. For example, while some authors predict a displacive soft-mode mechanism of the phase transition into conventional ferroelectric sate [28, 29], Zhang et al suggested the order-disorder nature of this phase transition [25], whereas Yamada et al interpreted it in terms of a transition into a three-state quantum Ising model [22]. In addition, while recently Raman scattering [30], Brillouin scattering [31], and birefringence [32] measurements etc have further confirmed the ferroelectric phase transition in STO18-x0.33), the smeared dielectric peak around x2, the relaxation of polarization with time below x3, the large amplitude dependence of the real part and the large bias dependence of the dielectric constant x4 suggest that the STO18 is far from a typical ferroelectric [16, 17, 33].

Accordingly, the origin of ferroelectricity in perovskite oxides has not been completely elucidated and, in particular, just a little is known about the quantum effect of ferroelectricity. Although different approaches have been taken to explain oxygen isotope induced ferroelectricity in  $SrTiO_3$ , the critical temperature  $T_c$  has been usually found by dielectric constants, pyroelectricity, DE-loop measurements and so on [14, 15, 34], which depend strongly on the amplitude of the applied ac field (test signal). However, although it characterizes only the  $T \leq 40$  K, indicating that the enhancement by the ac test signal is closely related to the low

temperature polar state, very small shifts in peak temperature were observed as a function of frequency [16].

For the present study, in order to overcome the shortcoming and to model well the dynamic and static properties of soft mode systems, the double Morse potential is considered [35]. Then, besides describing correctly the soft mode temperature dependence, the global lattice potential has been shown to be extremely sensitive to changes, as in the ionic masses [36]. In this work, employing the quasiharmonic approximation proposed by Salje et al [37], we give an analytical description of the structural phase transitions in a nonlinear simple microscopic model in which the substrate potential is a deformable double-well potential of double Morse type [36]. The interparticle potential is described by an appropriate harmonic interaction potential that reflects the change in the electronic distribution of the sites. We develop a mean-field treatment for this model to analyze structural phase transitions and examine how the disparities in the single site potential are manifested in the thermodynamics and response of the systems to external influences. The particular one developed here is a modification and extension of a theory originally introduced by Thomas [37, 38], to analyze second-order and tricritical transitions.

The organization of the paper is as follows. In Section 2, we present the model formulation. The mean-field theory is used to derive the analytical expression of the free energy, and the mean-field equations are obtained and analyzed. In this connection, the origin of the thermodynamic saturation is presented, where the quantum saturation and fluctuation of order parameter have been recognized and have an important influence on the behavior of the systems. Also, the influence of the quantum effect is analyzed. In Section 3, using a plausible assumption that the potential splitting d and the interaction strength v are <sup>18</sup>Oexchange rate x dependent, the model and theory are applied to the  $^{18}$ O-exchanged SrTiO<sub>3</sub> (STO18-x). The corresponding calculated  $x-T_c$  phase diagram has been investigated and analyzed, and the paraelectric phase stabilized by quantum fluctuations at low temperatures has been reinvestigated. According to this study, the oxygen isotope exchange of <sup>16</sup>O for <sup>18</sup>O affects mainly lattice vibration. The numerically calculated values of the critical fraction (exchange rate)  $x_c$  of the isotope corresponding to  $T_c=0$  K and the transition temperature for the maximum isotope exchange (STO18) are given. Calculations are also performed in order to give the temperature dependence of the susceptibility, the inverse susceptibility and the specific heat for the oxygen isotope effect. It is shown that the perfect softening

phenomenon of the soft mode takes place at the ferroelectric phase transition temperature through the inverse susceptibility for  $x \geq x_c$  and that the quantum fluctuations govern low temperatures regime. We devote section 4 to a discussion of results and conclusion.

#### II. FORMULATION AND THEORY

In a crystal consisting of N lattices sites, let  $Q_l$  be a local coordinate which describes the phase transition in the lth unit cell; then, the Hamiltonian to describe the quantum system is given by [39, 40]:

$$H = \sum_{l} \left\{ \frac{1}{2m} p_l^2 + V(Q_l) \right\} + \frac{1}{4} \sum_{l,l'} \nu_{ll'} (Q_l - Q_{l'})^2,$$
 (1)

where m is the effective mass associated with the local coordinates  $Q_l$ ,  $p_l$  are the conjugate momenta, and  $v_{ll'}$  are the interaction constants. Let us assume that the interaction  $v_{ll'}$  has its maximum value  $v = v_{q_0} > 0$ , and  $q_0 = 0$ . Here, the double Morse type potential, which is formed by superposing the two Morse potentials 'back to back', is adopted as a local potential of the unit cell, since the Morse potential is widely accepted to be successful for a covalent-bonding atom and this characteristic is well known for various materials:

$$V(Q_l) = 2D\{\exp(-2ad)\cosh(2aQ_l) -2\exp(-ad)\cosh(aQ_l)\},$$
(2)

where D, a, and d are the parameters proper to the initial Morse function. The splitting distance between the two potentials is given by 2d. This local potential, which has been considered frequently, has an important property: all the characteristic points of the potential vary at the same time. Then, as d increases, the barrier height of the double-well continuously increases and the minima of the potential also vary continuously with d. Moreover, the barrier between the two wells is much lower when the two (neighbouring) minima approach each other. This is an essential ingredient, which allows an easier migration of the particle [41].

According to the quasiharmonic approximation, we adopt the harmonic oscillator as a trial Hamiltonian  $H^{tr}$ :

$$H^{tr} = \sum_{l} \left[ \frac{1}{2m} p_l^2 + \frac{1}{2} m\Omega^2 \left( Q_l - \langle Q_l \rangle \right)^2 \right], \tag{3}$$

where the bracket  $\langle \cdots \rangle$  is the thermal average. The two variational parameters per site: an effective single site frequency  $\Omega$  (same at each sites), and the spontaneous displacement  $Q = \langle Q_l \rangle$  equivalent to the order parameter of the ferroelectric transition, have to be determined by minimizing the free energy of the system with respect to these parameters. The density matrix is defined by using  $H^{tr}$ . The variational relation for the free energy of the model system is defined in a mean-field approximation as

$$F = \langle H \rangle - \langle H^{tr} \rangle - k_B T \ln \left[ \text{Tr} \left\{ \exp \left( -H^{tr}/k_B T \right) \right\} \right]. \tag{4}$$

In this Einstein quasiharmonic approximation the mean-field description of the statistical mechanics of the system gives the variational free energy

$$F = N \left\{ k_B T \ln \left[ 2 \sinh \left( \frac{\hbar \Omega}{2k_B T} \right) \right] - \frac{1}{4} \hbar \Omega \coth \left( \frac{\hbar \Omega}{2k_B T} \right) \right\}$$

$$+ N \left\{ 2D \exp(-ad) \left[ \exp(-ad + 2a^2 \sigma) \cosh(2aQ) - 2 \exp \left( \frac{1}{2} a^2 \sigma \right) \cosh(aQ) \right] + \frac{1}{2} \upsilon \sigma \right\}, (5)$$

and the self-consistent solutions of the following two variational mean-field equations

$$\left\{2\exp\left(-ad + \frac{3}{2}a^2\sigma\right)\cosh(aQ) - 1\right\}\sinh(aQ) = 0,\tag{6}$$

$$m\Omega^{2} = \upsilon + 4Da^{2} \exp(-ad)$$

$$\times \left\{ 2 \exp(-ad + 2a^{2}\sigma) \cosh(2aQ) - \exp\left(\frac{a^{2}\sigma}{2}\right) \cosh(aQ) \right\}, \tag{7}$$

where  $v = \sum_{l'} v_{ll'}$ . The variance  $\sigma$  is the mean-square vibrational amplitude of the coordinate, which is related to the temperature dependent Einstein frequency  $\Omega$  by the following quantum mechanical fluctuation theorem:

$$\sigma = \left\langle (\delta Q_l)^2 \right\rangle = \frac{\hbar}{2m\Omega} \coth\left(\frac{\hbar\Omega}{2k_B T}\right). \tag{8}$$

Taking into account the variance  $\sigma_c$  at the stability-limit points (critical points) characterized by vanishing order parameter  $(Q \to 0 \text{ from equation } (6))$ , the phase transition occurs at  $T_c$ when

$$\sigma_c = \frac{k_B \theta_s}{v} \coth\left(\frac{\theta_s}{T_c}\right) = \frac{2}{3a^2} \left(ad - \ln\left(2\right)\right),\tag{9}$$

if the transition is second-order one. In this expression,  $\theta_s$  is the saturation temperature related to the ground state energy  $E_0 = k_B \theta_s$  of quantum oscillator associated with our quantum model lattice sites system [42], with energy level  $E_n = \hbar\Omega_0 (1/2 + \langle n \rangle)$ . Here,

 $\Omega_0 = \sqrt{v/m}$  is the bare soft mode frequency and  $\langle n \rangle = 1/(e^{\hbar\Omega_0/k_BT} - 1)$ , is the average number of energy quanta excited above the ground state at temperature T. Thus,  $\hbar\Omega_0$  is the zero-point energy, and  $\Omega_0$  also representes the displacive limit Einstein frequency.

In equation (9), the transition is characterized by two temperatures,  $\theta_s$  and  $T_c$ . The existence of a finite  $\theta_s$  is a manisfestation of the third law of themodynamics, which requires that entropy changes and hence order parameter changes disappear at absolute zero temperature. However, determinations of  $\theta_s$  which presentes the quantum effect dependence on the atomic mass, may also yield useful insights into the behaviour of phase transitions, as it is the temperature below which the temperature dependence of order parameter is dominated by quantum mechanical effect [37, 43, 44]. It is the temperature of crossover between classical and quantum mechanical behavior [37, 45]. Then, if  $T_c$  and  $\theta_s$  are known for the given self-potential system, the interaction parameter v can be estimated from equation (9).

If we apply an external field E to our model, which has the effect of adding a term -EQ to the free energy expression (5), the minimization of equation (5) yields the equation

$$E = 4Da \exp(-ad) \sinh(aQ)$$

$$\times \left\{ 2 \exp\left(-ad + 2a^2\sigma\right) \cosh\left(aQ\right) - \exp\left(\frac{a^2\sigma}{2}\right) \right\}, \tag{10}$$

instead of (6). Differentiating both sides of equation (10) with respect to E and setting Q = 0 ( $T > T_c$ ), we can estimate the static susceptibility of the system as follows:

$$\chi^{-1} = 4Da^2 \exp\left(-ad\right)$$

$$\times \left\{ 2\exp\left(-ad + 2a^2\sigma\right) - \exp\left(\frac{a^2\sigma}{2}\right) \right\},\tag{11}$$

which can be reduced to

$$\chi = \frac{\lambda^2}{\hbar^2 \Omega^2 - \lambda^2 v} \tag{12}$$

where  $\lambda = \hbar/\sqrt{m}$  representes a measure of the zero-point fluctuations. Thus, we can properly identify the quantity  $\hbar^2\Omega^2 - \lambda^2v \equiv \omega_0^2$  with the soft mode if the divergence of the static susceptibility is to be associated with the long-range wavelength phonon becoming soft [46]. From equation (9), the corresponding transition temperature is the temperature of continuously vanishing order parameter. Then, the system changes continuously from the paraelectric phase (Q=0) to the ferroelectric phase  $(Q\neq 0)$  when its temperature decreases from above  $T_c$  to below. Therefore, the second-order transition temperature, which

corresponds to the divergence of the static susceptibility, is

$$T_c = \theta_s / \coth^{-1} \left( \frac{T_c^{(\theta_s = 0)}}{\theta_s} \right), \tag{13}$$

where  $T_c^{(\theta_s=0)}$  is the classical transition temperature defined by  $T_c^{(\theta_s=0)} = v\sigma_c/k_B = T_0$ .

This transition temperature is valid for all self-consistent solutions. An important point is that, unlike  $T_c$ , it seems that  $\theta_s$  is not greatly altered by chemical doping, or the application of external fields [47]. In order to improve well our theoretical understanding of the mechanism of phase transitions, and investigate the quantum effects, the following parameters are introduced for convenience

$$\eta = \hbar/(2m\Omega_0\sigma_c),$$

$$T_1 = 2\eta T_0 = 2\theta_s.$$
(14)

Here, dimensionless parameter  $\eta$  is a measure of the quantum influence (quantum effect magnitude) and  $T_1$  is another characteristic temperature. It is important to remark here that  $\eta$  originates not in the tunneling motion, but in the quantum vibration (such as zeropoint energy) and  $\eta = 0$  yields the classical result [36, 41]. In the fully dispersive limit,  $\Omega_0$  may be visualized as a characteristic frequency which is the Einstein mode frequency for oscillations with the intersite interactions, in the coupling to Einstein oscillators as dynamical dominant excitations. Then, a reduction of the transition temperature due to quantum influences leads to the following result

$$T_c = \frac{2v\sigma_c}{k_B} \eta / \ln \frac{1+\eta}{1-\eta} = 2T_0 \eta / \ln \frac{1+\eta}{1-\eta}.$$
 (15)

Thus, equation (15) shows the influence of the quantum mechanical effects on the behaviour of the system, and the effect of increasing the involved mass (mass dependence) on transition temperature through the quantum effect magnitude  $\eta$ .

# III. ISOTOPE EFFECT-INDUCED TRANSITION IN STRONTIUM TITANATE PEROVSKITE

In this section by extending the quasiharmonic approximation using a mean-field treatment for the above model, we apply it to the study of the induced ferroelectric phase transition in STO18-x in order to explain the experimental result that the incipient quantum

paraelectric STO16 can be driven to a ferroelectric state by replacing  $^{16}$ O by its isotope  $^{18}$ O [14]. We will assume here that the potential splitting d and the interaction strength v increase with x. This plausible assumption takes into account the fact that from the viewpoint of the crystal stability the induced ferroelectricity of SrTiO<sub>3</sub> originates from the crystal status of this material [14], which may increase the nonlinear response of the vibrating system to the external field, contributing to a softening of the modes [21–24, 48–50]. Also, the introduction of isotopes has several effects (mass effect, volume effect and so on), with usually the mass effect predominating as in the case of STO18-x [10, 11, 14, 17, 34], and the properties of these crystals can be expected to be strongly x dependent. Thus, in order to explain the evolution of the ferroelectricity in  $^{18}$ O-isotope exchanged SrTiO<sub>3</sub>, it is necessary to consider how the paramters will be affected by the oxygen isotope replacement. According to all this and to the probable exchange rate x dependence of some model parameters of STO18-x, and in order to reproduce experimental results, we adopt the following x dependence on d and v:

$$d = 0.24 + 0.046x \text{ and } v = 0.13 + 0.003x,$$
 (16)

where d and v are in unit of Å and  $eV/Å^2$ .

However, the mass change of constituent ions causes a change in the vibrational frequencies of relevant ions pairs, and for the SrTiO<sub>3</sub> model with the O-atoms displacements, the potential energy must be expressed in terms of normal coordinates with the effective mass equivalent to the reduced mass of the relevant vibrating system, including <sup>16</sup>O and <sup>18</sup>O, respectively. Thus, the effective mass of the SrTiO<sub>3</sub> system is estimated as about 45.78 amu for the STO16 and 47.11 amu for the STO18. This represents the reduced mass of the corresponding vibrating sytem constituted of the Sr ion of mass  $M_{\rm Sr}$  =87.62 amu and of the TiO<sub>3</sub> cluster of mass  $M_{\rm TiO_3}$  = 95.9 amu for the STO16 and 101.9 amu for the STO18, respectively. Then, according to quantum mechanics, if the force constant is not changed via the isotope replacement of <sup>16</sup>O with <sup>18</sup>O, the zero-point energy (quantum fluctuation) is proportional to the inverse square root  $1/m^{1/2}$ . Accordingly, on the replacement of <sup>16</sup>O with <sup>18</sup>O, the reduced mass increases and  $(m_{18}/m_{16})^{1/2}$  is calculated to be  $\sim 1.029$ , which corresponds to the frequency change in the Slater mode [11, 15], due to oxygen isotope exchange. In addition, the exchange rate x dependence of the saturation temperature is given

by

$$\theta_s = \theta_{s_0} \left( 1 + \frac{0.003x}{0.13} \right)^{1/2} \left( 1 + \frac{1.33x}{45.78} \right)^{-1/2}$$
(17)

where  $\theta_{s_0}$  is the saturation temperature of STO16 crystal.

The other model parameters are selected to be: a=3.9 Å<sup>-1</sup> and D=0.01 eV. Using the model, we estimate the saturation temperature and the Curie (classical transition) temperature of STO16 as  $\theta_{s_0}\approx 20$  K and  $T_0\approx 16$  K. Those values are in good agreement with those obtained by Hayward et al [45], using the quantum Landau model and Barret equation for the dielectric susceptibility to determine the best fit parameters to the paralectric-feroelectric phase transition in SrTiO<sub>3</sub> as function of temperature and [100] stress, determined experimentally by Fujii et al [51], to fit the temperature dependence of the reciprocal of the dielectric susceptibility of SrTiO<sub>3</sub> according to measurements of Müller and Burkard [2], or to fit the phase diagram for the ferroelectric phase in SrTiO<sub>3</sub> as a function of isotope exchange using the peak in the dielectric susceptibility to measure transition temperature, experimentally obtained for different oxygen-exchanged samples by Itoh and Wang [15, 34]. Moreover,  $\theta_{s_0}$  is also similar to that obtained by Dec and Kleemann [52], and agrees with the direct inspection of the temperature dependence of the inverse dielectric constant  $\varepsilon^{-1}$  data of SrTiO<sub>3</sub> due to the fact that the quantum mechanical zero point is reached at 10 K  $\approx \theta_s/2$ , with essentially temperature independent dielectric susceptibility below it [53].

From the assumption, the exchange ratio dependences of potential splitting distance d, interaction parameter v, and effective mass m are presented in figure 1. It is obvious that interaction parameter v is almost constant with x, while the splitting parameter d monotonically increases a little with increasing x. From the calculation, we can determine the x dependence of transition temperature  $T_c$ , characteristic temperature  $T_0$ , and saturation temperature  $\theta_s$ . The results are presented in figure 2. According to this, it is possible to recognize that the effect of quantum fluctuations characterizes low- $T_c$  systems. Here also, it is obvious that the saturation temperature  $\theta_s$  is almost constant with x, while the characteristic temperature  $T_0$  monotonically increases with increasing x. This clarifies the mechanism of the quantum phase transition of STO18-x as the <sup>18</sup>O exchange suppresses the quantum fluctuation through the decrease of the quantum effect magnitude  $\eta$  to induce the ferroelectric interaction (ferroelectricity).

The calculated composition dependence of transition temperature  $T_c$  due to the oxygen

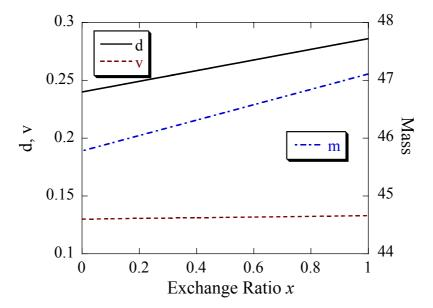


FIG. 1: Adopted parameters d, v and m. The exchange ratio dependences are displayed. The interaction v is almost constant; however, the splitting distance d increases a little with increasing x.

isotope exchange, as shown in figure 2, confirms the existence of the a critical concentration  $x_c$  (critical point), above which ferroelectricity evolves [15]. This quantum critical point marks the beginning of the novel quantum phase transition nature [17], and might characterize the domination of the ferroelectric phase behaviour and the occurrence of ferroelectric order. From figure 2, the ferroelectricity is induced at the transistion temperature  $T_c \approx 23.1$  K for a maximum isotope exchange. Hence, we esimate the critical value  $x_c \approx 0.32$ . The phase transition temperature  $T_c$  shifts to a high temperature with x in a nonlinear manner as seen in figure 2, and a relation  $T_c \sim (x-x_c)^{1/2}$  holds in a wide range of x, which agrees with the value obtained by fitting the experimental data to the quantum ferroelectric relation [15, 17, 32].

In addition, calculations are performed to give the temperature dependence of the static susceptibility and the inverse static susceptibility. Figure 3 presents the temperature dependence of the static susceptibility  $\chi$  for different values of the <sup>18</sup>O-exchange rate. The susceptibility  $\chi$  for STO16 increases with decreasing T monotonically, and becomes almost temperature-independent at low temperatures ( $T < 5 \text{ K} < \theta_s/2$ ), showing the typical quan-

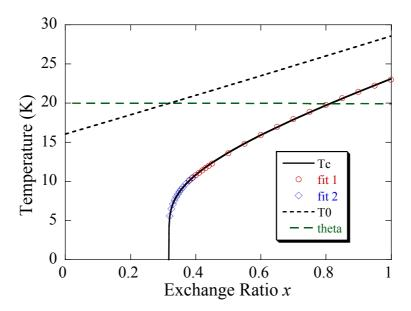


FIG. 2: The x dependences of transition temperature  $T_c$ , classical transition temperature  $T_0$  and saturation temperature  $\theta_s$ . The transition temperature can be approximated by a power low: fit-1 shows  $T_c \sim (x - x_c)^{0.5}$  in a range of 0.4 < x < 1, while fit-2 shows  $T_c \sim (x - x_c)^{0.25}$  in a range of  $x_c < x < 0.4$ .

tum paraelectricity. For  $x < x_c$ , the transition does not take place and the susceptibility has a rounded and finite maximum at low temperature even near 0 K, which increases with x. The phase transition characterized by the divergence of the static susceptibility [1, 2, 54], takes place for the composite rate  $x \ge 0.32$ , confirming their probable ferroelectricity, and as x increases the divergent behaviour shifts to higher temperature, increasing the transition temperature  $T_c$ , which is always finite.

From the inverse susceptibility  $\chi^{-1}$  curves, figure 4, the ferroelectric phase also shows stabilization in the low temperature region against the quantum fluctuations, and the larger is  $T_c$ , the higher is the value at T=0 K. The vanishing of  $\chi^{-1}$  at  $T_c$ , and the precursor decrease of its value on approaching  $T_c$  from above, justify the term 'soft mode' used to qualify the normal mode associated with the order parameter of the transition [14, 21, 22, 27, 45]. The temperature dependence of the inverse static susceptibility confirms that of the soft mode (frequency), indicating clearly the perfect soft mode type ferroelectric phase transition (continuously complete vanishing at  $T_c$  of the soft mode frequency of the ferroelectric soft

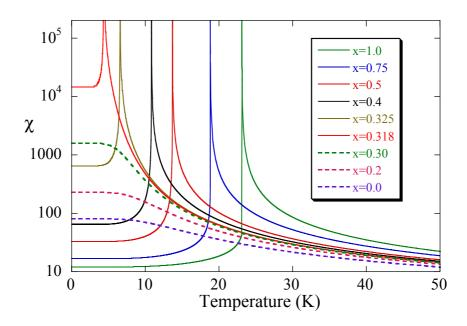


FIG. 3: Temperature dependence of static susceptibility  $\chi$  for STO18-x for several substituted fractions x of the isotope <sup>18</sup>O. The exchange ratio x is selected as 0, 0.2, 0.3, 0.318, 0.325, 0.4, 0.5, 0.75, and 1.

mode) for  $x \geq x_c$ .

On the other hand, for  $x \geq x_c$  above  $T_c$  the soft mode through  $\chi^{-1}$  follows the Curie-Weiss law except around the transition temperature if it is finite, while below the transition the soft mode is finite but does not follow a Curie-Weiss law. In constrast, for  $x < x_c$ , the soft mode stops softening and becomes also temperature independent in the low temperature region near 0 K. But as x approaches a critical value  $x_c$  from below, the soft mode shows a strongly rounded softening and a weakened freezing tendency, suggesting the occurrence of a ferroelectric state in the low temperature region. Also from figure 4, as the rate x increases, the influence of quantum effect on inverse susceptibility decreases.

Figure 5 shows the inverse susceptibility at T=0 K,  $\chi^{-1}(T=0)$ , plotted as a function of the <sup>18</sup>O-exchange rate x. As clearly shown, when  $x < x_c$ ,  $\chi^{-1}(T=0)$  linearly decreases to zero as x increases, while for  $x \ge x_c$ ,  $\chi^{-1}(T=0)$  increases strongly and monotonically, but not in perfect linearly manner, with x. This result clarifies the typical quantum paraelectric behaviour for  $x < x_c$ , and quantum behaviour of the ferroelectric phase transition mechanism for  $x \ge x_c$ , with evidence of suppression of the quantum effect as x increases.

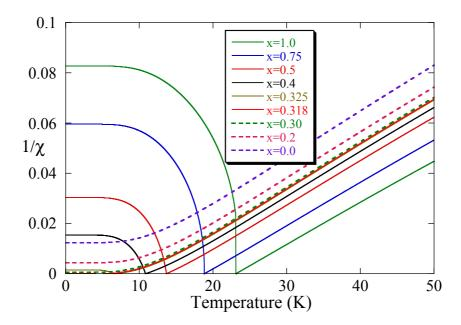


FIG. 4: Temperature dependence of the inverse of static susceptibility  $\chi^{-1}$  for STO18-x for several <sup>18</sup>O-isotope exchange rates x selected as 0, 0.2, 0.3, 0.318, 0.325, 0.4, 0.5, 0.75, and 1.

Also presented in figure 5 is the x dependence of the effective exponent  $\gamma$  for static susceptibility  $\chi$  for  $x \geq x_c$ , obtained by fitting the inverse susceptibility  $\chi^{-1}$  to the relation of  $(T - Tc)^{\gamma}/C$  by least-squared calculations in a range of  $T_c < T < T_m$ , where  $T_c+2$  K  $\leq T_m \leq T_c+10$  K. At the full <sup>18</sup>O-exchange rate limit x=1,  $\gamma=1$  in good agreement with the classical Landau-type behaviour, confirming however the important weakening of quantum effect at the full exchanged limit. As x decreases from maximum value of unity, the effective exponent  $\gamma$  increases slowly. But, while quantum critical point  $x_c$  is approached from the high x value,  $\gamma$  increases strongly and shows a maximum around 1.90 at  $x_c$ . This effective exponent can be compared to the critical exponent, characterizing a critical behaviour of the susceptibility, obtained from quantum ferroelectric relation whose theoretical value for quantum ferroelectric phase transition at  $x_c$  is 2 (ideal value for quantum ferroelectrics) [18, 19], and from experimental results by fitting dielectric constant data with theoretical generalized quantum law [15, 17].

In order to understand well the origin and conditions of appearence of the phase transition, and thus of the ferroelectricity, we present in figure 6 the temperature dependence of specific heat for different  $^{18}\text{O}$ -isotope exchange rates x obtained by numerical calculation. We can see

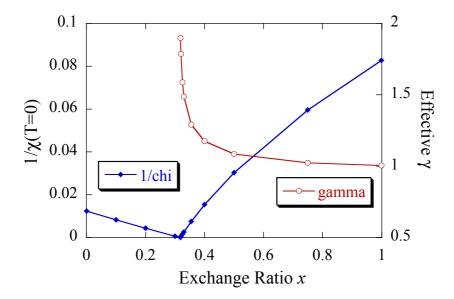


FIG. 5: The inverse zero temperature static susceptibility  $\chi^{-1}(T=0)$  and the effective exponent for  $\chi$  above the transition temperature of STO18-x

that for  $x < x_c$  no discrepancy has been observed on the specific heat, confirming the overall quantum paraelectric behaviour, while for  $x \ge x_c$ , upon further increasing x, the specific heat shows a peak at low temperatures (low- $T_c$  ferroelectric phase transition). These peaks of the specific heat curves shift to higher temperature as x increases. According to all this, the specific heat values are strongly suppressed in STO18-x due to the quantum effect.

## IV. DISCUSSION AND CONCLUSION

In this study we have shown the important influences of the quantum fluctuations on the phase transition, especially at low temperatures. A quantum particle within a local potential of the double Morse type is considered by a mean-field interaction under the quasiharmonic approximation. Obviously, the model analytically takes into account the possibility to shift the potential minima and hump, in order to reproduce the richness of the physics of molecular solids whose backbones are often so flexibility that chemical bonds must continuously relax or contract to avoid bond breaking. Furthermore, our simple model is successful qualitatively to describe a structural ferroelectric phase transition and phase

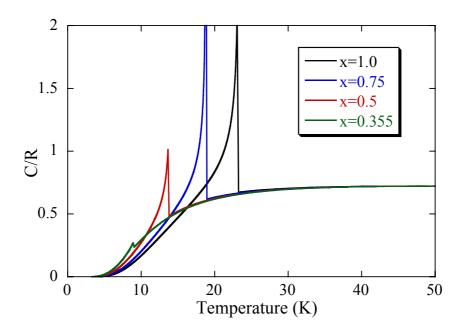


FIG. 6: Specific heat as a function of temperature for STO18-x and for four different exchange rate values between  $x_c$  and 1

diagram induced by or due to appropriate applying external fields. Also the quantum effects are important if the transition takes place at low temperature. Moreover, depending on the model parameters, the ferroelectric localized distortions involving also heavy atoms do exhibit double wells, whose ground state lies below the barrier, thus allowing tunneling. Through our renormalization process (quasiharmonic approximation), due to the zero-point vibration of the particle, the effective single-site frequency  $\Omega$  is nothing but the so-called 'soft mode' frequency characterizing the displacive ferroelectricity. The quantum mechanical temperature  $\theta_s$  is also related directly to the energy scale of the transition mechanism [37, 54]. Accordingly, the softening phenomenon of the soft mode is one important mechanism for driving the ferroelectric transition in the perovskite oxides.

The pseudo-Barrett equation obtained confirms us the important role of the Barrett equation in the investigation of theory of the ferroelectric phase transition which fitted well some experimental data. The mechanism of phase transition here is attributed to the dominance of the softening of optic phonon branches so that the Einstein mode approximation appears to be appropriate for ferroelectric and most improper ferroelastic phase transitions [40, 47].

A number of quantum paraelectric systems have been identified, including KTaO<sub>3</sub> [55].

However, SrTiO<sub>3</sub> is the first system in which quantum paraelectricity was identified and one of the best-studied materials in the current literature, which induces ferroelectricity by applying external fields [15, 32–34, 49, 51]. In order to explain the evolution of the ferroelectricity in STO18-x, it is necessary to consider how the parameters will be affected by the oxygen isotope replacement. With an appropriate choice of oxygen-exchange rate x dependence of model parameters in STO18-x, we try to explain the quantum paraelectricferroelectric transition induced by the change of the oxygen effective mass. For quantum paraelectric-ferroelectric transition through the chemical substitution, we have paid attention to the inclusion of zero-point energy and a critical concentration was found to exist in the vicinity of x = 0.32 for STO18-x, which is in good agreement with the experimental value of 0.33 obtained by Itoh and Wang [15], and others experimental measurements [30– 32. At the 'quantum displacive limit' defined by the set of coupling parameters for which the critical temperature  $T_c$  of the phase transition is equal to zero, the quantum mechanical effect becomes extremely important. All these results support the quantum mechanical 'vector model' proposed by Schneider et al [18, 19]. The change in the vibrational system due to the oxygen isotope is then comparable to the zero-point vibration in quantum paraelectrics.

From our assumption, the interaction strength v for STO18-x increases from 0.13 to 0.133 eV/Å<sup>2</sup> for STO16 and STO18 respectively, which might support the absence of change in their lattice parameters [14, 34]. However, the potential splitting parameter d increases from 0.24 for STO16 to 0.286 Å for STO18, which might characterized the volume effect. Taking into account the mass effect through the oxygen isotope substitution, we can conclude that the oxygen isotope exchange effect on the evolution of ferroelectricity in SrTiO<sub>3</sub> depends on both volume and mass even if it is predominated by the mass effect [17, 34].

Amongst other things, although the crystal structure of the  $SrTiO_3$  ferroelectric phase has not been determined and the symmetry is clearly not the same as that of the ferroelastic phase I4/mcm corresponding to paraelectric one, this study bear theoretical discussion to clarify the phase transition mechanism and reports that the paraelectric-ferroelectric phase transition in STO18-x is second order, as already concluded by  $Dec\ et\ al$  from an absence of thermal hysteresis [56]. This result also agrees with experimental results of Itoh  $et\ al$ , who have reported that the ferroelectric transition is expected to be of first or second order [49, 57].

The calculated phase diagram as a function of  $^{18}\text{O}$ -exchange rate shows that the STO18-x

with  $x \geq 0.32$  are quantum ferroelectrics, in good agreement with the experimental data [14, 15, 23, 30–32]. On the other hand, knowing that STO16 is a quantum paraelectric, by increasing x (effective mass) through <sup>18</sup>O-isotope exchange, the soft mode shifts to smaller frequencies and the system is closer to a lattice instability. The soft mode shifts have a parallel behaviour here, as shown by inverse susceptibility in figure 4. The displacive type phase transition was recognized in SrTiO<sub>3</sub> and the crucial roles played by the oxygen atoms in the softening mechanism of the ferroelectric mode in STO18-x, through exchange rate concentration x, was confirmed theoretically [14, 15, 27]. Thus, the inclusion of the zero-point energy in the framework of quasiharmonic approximation discribes well the detailed evolution of the ferroelectricity and the phase transition in STO18-x systems.

## Acknowledgments

SEMT acknowledges the full support of the Ministry of Education, Science and Culture of Japan through the MONBUKAGAKUSHO scholarship and the Yamaguchi University.

- [1] Barrett J H 1952 Phys. Rev. 86 118
- [2] Müller K A and Burkard H 1979 Phys. Rev. B 19 3593
- [3] Zhong W and Vanderbilt D 1996 Phys. Rev. B 53 5047
- [4] Maglione M, Böhmer R, Loidl A and Höchli U T 1989 Phys. Rev. B 40 11441
- [5] Yamada Y and Shirane G 1969 J. Phys. Soc. Jpn. 26 396
- [6] Inoue K 1983 Ferroelectrics 52 253,
  Fleury P A and Worlock J M 1968 Phys. Rev. 174 613
- [7] Bednorz J G and Müller K A 1984 Phys. Rev. Lett. 52 2289
- [8] Fleury P A, Scott J F and Worlock J M 1968 Phys. Rev. Lett. 21 16
- [9] Uwe H and Sakudo T 1976 Phys. Rev. B **13** 271
- [10] Nakamura T, Shan Y-J, Sun P-H, Inaguma Y and Itoh M 1998 Ferroelectrics 219 71
- [11] Last J T 1957 Phys. Rev. **105** 1740
- [12] Slater J C 1950 Phys. Rev. 78 748
- [13] Shirane G, Jona F and Pepinsky R 1955 Proc. IRE 43 38

- [14] Itoh M, Wang R, Inaguma Y, Yamaguchi T, Shan Y-J and Nakamura T 1999 Phys. Rev. Lett.82 3540
- [15] Itoh M and Wang R 2000 Appl. Phys. Lett. **76** 221
- [16] Wang R and Itoh M 2000 Phys. Rev. B **62** R731
- [17] Wang R and Itoh M 2001 Phys. Rev. B **64** 174104
- [18] Schneider T, Beck H and Stoll E 1976 Phys. Rev. B 13 1123
- [19] Morf R, Schneider T and Stoll E 1977 Phys. Rev. B 16 462
- [20] Noda Y, Mochizuki K, Kimura H, Itoh M, Kyomen T and Wang R 2005 J. Korean Phys. Soc. 46 69
- [21] Minaki Y, Kobayashi M, Tsujimi Y, Yagi T, Nakanishi M, Wang R P and Itoh M 2003 J.
  Korean Phys. Soc. 42 S1290
- [22] Yamada Y, Todoroki N and Miyashita S 2004 Phys. Rev. B 69 024103
- [23] Venturini E L, Samara G A, Itoh M and Wang R 2004 Phys. Rev. B 69 184105
- [24] Sai N and Vanderbilt D 2000 Phys. Rev. B **62** 13942
- [25] Zhang L, Kleemann W, Dec J, Wang R and Itoh M 2002 Eur. Phys. J. B 28 163
- [26] Bussmann-Holder A and Bishop A 2004 Phys. Rev. B 70 024104
- [27] Takesada M, Itoh M and Yagi T 2006 Phys. Rev. Lett. 96 227602
- [28] Bussmann-Holder A, Büttner H and Bishop A R 2000 J. Phys.: Condens. Matter 12 L115
- [29] Kvyatkovskii O E 2001 Solid State Commun. 117 455,Kvyatkovskii O E 2001 Phys. Solid State 43 1401
- [30] Kasahara M, Hasabe H, Wang R, Itoh M and Yagi T 2001 J. Phys. Soc. Jpn. 70 648
- [31] Yamaguchi M, Yagi T, Wang R and Itoh M 2001 Phys. Rev. B 63 172102
- [32] Yamanaka K, Wang R, Itoh M and Ito K 2001 J. Phys. Soc. Jpn. 70 3213
- [33] Wang R and Itoh M 2002 Appl. Phys. Lett. 80 2964
- [34] Itoh M and Wang R 2003 J. Phys. Soc. Jpn. **72** 1310
- [35] Lawrence M C and Robertson G N 1981 Ferroelectrics 34 179
- [36] Mkam Tchouobiap S E and Mashiyama H 2007 Phys. Rev. B 76 014101
- [37] Salje E K H, Wruck B and Thomas H 1991 Z. Phys. B 82 399
- [38] Thomas H 1971 Structural Phase Transitions and Soft Modes ed E J Samuelson, E Andersen and J Feder (Oslo: Universitetsforlaget)
- [39] Pérez-Mato J M and Salje E K H 2000 J. Phys.: Condens. Matter 12 L29

- [40] Salje E K H 2000 Quantum saturation of the spontaneous polarization in ferroelectric materials: Fundamental Physics of Ferroelectrics ed R E Cohen (New York: American Institute of Physics)
- [41] Yanovitskii O, Vlastou-Tsinganos G and Flytzanis N 1993 Phys. Rev. B 48 12645
- [42] Lines M E and Glass A M 1977 Principles and applications of ferroelectrics and related materials (Oxford: Clarendon Press) p. 253
- [43] Salje E K H, Wruck B and Marais S 1991 Ferroelectrics 124 185
- [44] Hayward S A and Salje E K H 1998 J. Phys.: Condens. Matter 10 1421
- [45] Hayward S A, Morrison F D and Scott J F 2005 J. Phys.: Condens. Matter 17 7009
- [46] Gillis N S and Koehler T R 1973 Phys. Rev. B 9 3806
- [47] Hayward S A, Redfern S A T and Salje E K H 2002 J. Phys.: Condens. Matter 14 10131
- [48] Marqués M I, Aragó C and Gonzalo J A 2005 Phys. Rev. B 72 092103
- [49] Wang R, Sakamoto N and Itoh M 2000 Phys. Rev. B 62 R3577
- [50] Hasebe H, Tsujimi Y, Wang R, Itoh M and Yagi T 2003 Phys. Rev. B 68 014109
- [51] Fujii Y, Uwe H and Sakudo T 1987 J. Phys. Soc. Jpn. **56** 1940
- [52] Dec J and Kleemann W 1998 Solid State Commun. 106 695
- [53] Müller K A 1979 Jpn. J. Appl. Phys. Suppl. 24 89
- [54] Mashiyama H 2005 J. Korean Phys. Soc. 46 63
- [55] Rytz D, Höchli U T and Bilz H 1980 Phys. Rev. B 22 359
- [56] Dec J, Kleemann W and Itoh M 2004 Ferroelectrics 298 163
- [57] Wang R and Itoh M 2002 Matter. Res. Soc. Symp. Proc. 718 291