Reinforcement Learning with Symbiotic Relationships for Multiagent Environments

Shingo Mabu

Graduate School of Science and Engineering, Yamaguchi University, Tokiwadai 2-16-1 Ube, Yamaguchi, 755-8611, Japan

Masanao Obayashi

Graduate School of Science and Engineering, Yamaguchi University, Tokiwadai 2-16-1 Ube, Yamaguchi, 755-8611, Japan

Takashi Kuremoto

Graduate School of Science and Engineering, Yamaguchi University, Tokiwadai 2-16-1 Ube, Yamaguchi , 755-8611, Japan E-mail: mabu@yamaguchi-u.ac.jp, m.obayas@yamaguchi-u.ac.jp, wu@yamaguchi-u.ac.jp

Abstract

Studies on multiagent systems have been widely studied and realized cooperative behaviors between agents, where many agents work together to achieve their objectives. In this paper, a new reinforcement learning framework considering the concept of "Symbiosis" in order to represent complicated relationships between agents and analyze the emerging behavior. In addition, distributed state-action value tables are also used to efficiently solve the multiagent problems with large number of state-action pairs. From the simulation results, it is clarified that the proposed method shows better performance comparing to the conventional reinforcement learning without considering symbiosis.

Keywords: reinforcement learning, symbiosis, multiagent system, cooperative behavior,

1. Introduction

There are many situations where interests of some parties are coincided or conflicted¹, for example, human relationships, cooperation or competition between companies, and even international relationships. Recently, the globalization is rapidly progressing, thus, the relationships between persons and organizations have become very complicated networks. On the other hand, information systems have been intelligent and working cooperatively with each other, for example, cloud networks, car navigation systems and automation by robots. Research on complex networks began around 1998² and have attracted attentions recently as an important research for analyzing phenomena in social systems. Therefore, a model that can predict problems caused by the complex networks and propose the optimal solutions for the problems will be useful for realizing safe and secure social systems. In addition, if the best relationships between parties can be found, it will contribute to the development of the whole society.

S. Mabu, M. Obayashi and T. Kuremoto

In this paper, a novel reinforcement learning algorithm that introduces a concept of "Symbiosis" in order to build Win-Win relationships between parties even if each party is pursuing the maximization of its own profits. Symbiosis can be defined as a relationship where two or more organisms live in close association with each other³, and several computational models based on the symbiosis in the ecosystem have been studied⁴⁻⁷.

In the proposed reinforcement learning method, multiagent environments are considered where there are several agents (persons and organizations) that have cooperative, competitive or self-satisfied relationships, and such relationships are defined as "symbiotic vectors". The symbiotic vectors can represent six basic symbiotic relationships, i.e., mutualism, harm, predation, altruism, self-improvement and self-deterioration. The symbiotic vectors are used to calculate rewards given to each agent when updating Q values in reinforcement learning. The symbiotic vectors represent not only the target direction of self-benefit, but that of the other agents working in the same environment. As a result, the proposed method with symbiotic vectors can build action rules for controlling benefit of several agents. Therefore, the proposed method can predict the results under the current symbiotic relationships by implementing simulations.

This paper is organized as follows. In section 2, Q learning algorithm with distributed state-action value table is introduced for efficiently solving the multiagent problems with a large number of state-action pairs. Section 3 explains the proposed learning algorithm using symbiotic vectors. Section 4 describes the simulation environments and results. Finally, section 5 is devoted to conclusions.

2. Q learning with distributed state-action value tables

In the standard reinforcement learning, the number of state-action pairs increases exponentially as the numbers of inputs, objects to be perceived, and possible actions increase, that is called "The curse of dimensionality" ⁸. Therefore, Q learning algorithm with distributed state-action value table (Q table) is introduced in this paper.

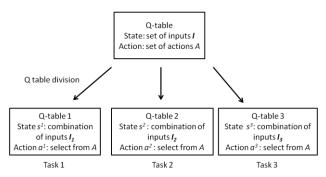


Fig. 1. Q-table division

2.1. Representation of distributed Q tables

Suppose that a set of inputs (sensors) of agents is I, and a set of possible actions is A. Then I is manually divided into several subsets, i.e., $I_1, I_2, ..., I_n$ ($I = \{I_1, I_2, ..., I_n\}$), depending on the problems. For example, in the self-sufficient garbage collecting problem used in the simulations of this paper, there are mainly three tasks which have to be achieved by agents, thus, I is divided into three subsets, i.e., I_1, I_2, I_3 . Therefore, three sub-Q-tables are created based on I_1, I_2, I_3 , respectively (Fig. 1).

2.2. State transition and learning

In this subsection, the procedure of deciding an action is explained based on an example shown in Fig. 1 (three sub-Q-tables are used).

The procedure of deciding an action is as follows.

1) When inputs are given from an environment, each sub-Q-table independently determines the current state s^n (*n* is the sub-Q-table number. $n \in \{1,2,3\}$).

2) Three actions a^n are independently selected by each sub-Q-table using greedy policy⁹.

3) Compare the three Q-values of a^n , and the sub-Q-table selecting the action with the maximum Q-value is defined as n^{winner} (winner-Q-table), and its current state is defined as s^{winner} .

4) The action selected by winner-Q-table is executed with the probability of ε , or random action is executed with the probability of 1- ε . This executed action is defined as a^{winner} .

The update of Q value is executed by Eq. (1).

RL with Symbiotic Relationships

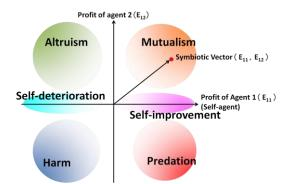


Fig. 2. Symbiotic vector and six symbiotic relationships for agent 1 (An example of two dimensions)

$$Q(n_t^{winner}, s_t^{winner}, a_t^{winner}) \leftarrow Q(n_t^{winner}, s_t^{winner}, a_t^{winner}) + \alpha \left[r + \gamma \max_{n, a^n} Q(n, s_{t+1}^n, a^n) - Q(n_t^{winner}, s_t^{winner}, a_t^{winner}) \right],$$
(1)

where, n_t^{winner} , s_t^{winner} and a_t^{winner} show the number, state and action of the winner sub-Q-table at time *t*, respectively. *n* is a sub-Q-table number, s_{t+1}^n is the state of sub-Q-table *n* at time t+1, and a^n is a possible action in sub-Q-table *n*. *r* is a reward, α ($0 < \alpha \le 1.0$) is a learning rate, and γ ($0 \le \gamma \le 1.0$) is a discount rate

3. Reinforcement Learning with Symbiosis

This section introduces a symbiotic vector and how to apply the symbiotic vector to reinforcement learning.

3.1. Symbiotic vectors

Standard reinforcement learning aims to maximize rewards that the self-agent obtains, however, in the proposed method, not only the rewards for the self-agent, but also the rewards for other agents are consider to execute reinforcement learning. In addition, six symbiotic relationships are considered to build the action strategies, that is, Predation, Mutualism, Altruism, Harm, Self-improvement and Self-deterioration. Fig. 2 shows symbiotic strategy for "agent 1", where one axis shows the weight (E_{11}) on the benefit of agent 1 (self-agent), the other axis shows the weight (E_{12}) on the benefit of agent 2. In other words, E_{11} shows the symbiotic strategy of agent 1 for agent 1, and E_{12} shows the symbiotic strategy of agent 1 for agent 2. Therefore,

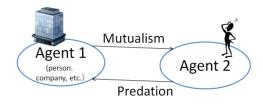


Fig. 3. Symbiotic relationships between two agents

if agent 1 aims to maximize rewards for both agents, it will take "Mutualism" strategy where symbiotic vector $v_1 = (E_{11}, E_{12}) = (1.0, 1.0) (-1.0 \le E_{11}, E_{12} \le 1.0)$. Fig. 3 shows a symbiotic relationship between two agents, where one agent takes mutualism strategy and the other agent takes predation strategy. In this case, it can be considered that the symbiotic vector of agent 1 is $v_1 = (E_{11}, E_{12}) = (1.0, 1.0)$, and that of agent 2 is $v_2 = (E_{21}, E_{22})$ E_{22} = (-1.0, 1.0). Intermediate values between -1.0 and 1.0 can be also used to define a symbiotic relationship. For example, a symbiotic vector v = (1.0, 0.1) shows a weak mutualism that consider the other agent's benefit a little. Therefore, the symbiotic vector flexibly represents any degree of symbiotic relationships, and moreover, it can be extended to the relationships between many agents.

3.2. Reinforcement learning with Symbiotic vectors

This subsection explains how to update Q values considering a symbiotic vector. Here, suppose there are p agents (agent #1 – #p), where the symbiotic vector of agent k ($1 \le k \le p$) is $v_k = (E_{k1}, E_{k2}, ..., E_{kp})$. After agent k takes an action and finds rewards for all the agents (r^1 , r^2 , ..., r^p), the modified reward used for updating Q value of agent k in (1) is calculated as follows.

$$r_k = \sum_{l=1}^{p} E_{kl} r^l \tag{2}$$

Eq. (2) calculates the sum of the weighted rewards of all the agents #1 – #p. For instance, when agent 1 takes mutualism strategy $v_1 = (E_{11}, E_{12}) = (1.0, 1.0)$ and agent 2 takes predation strategy $v_2 = (E_{21}, E_{22}) = (-1.0, 1.0)$, Eq. (2) for agent 1 and 2 can be represented by Eq. (3) and (4), respectively.

$$r_1 = 1.0 \times r^1 + 1.0 \times r^2 \tag{3}$$

S. Mabu, M. Obayashi and T. Kuremoto

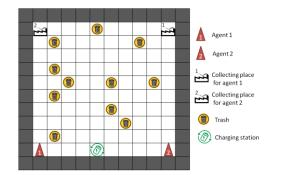


Fig. 4. A simulation environment

$$r_2 = -1.0 \times r^1 + 1.0 \times r^2 \tag{4}$$

4. Simulations

4.1. A simulation environment

Self-sufficient garbage collecting problem¹⁰ is used for the performance evaluation of the proposed method. Fig. 4 shows the simulation environment used in this paper, where there are two agents, 11 trashes, one charging station, and two trash collecting places. The aim of this problem is to collect many trashes in the environment and take them to the collecting places assigned to each agent, i.e., agent k has to take trashes to the collecting place for agent k to obtain reward. In addition, each agent has a limited energy to move, thus the agents should check the remaining energy and go to the charging station before running out of the energy. Table 1 shows the inputs and possible actions that the agents can use. The initial energy is 100 (full charge), and when an agent goes forward, energy is used by three, and when it turns right or left, energy is used by one. The energy can be recharged gradually if the agent stays at the charging station. The total time for one episode is 100 steps. Reward 100 is given to agent k when an agent takes one trash to the colleting place for agent k, 10 is given when an agent collects a trash, and $0.1 \times (charged energy)$ is given when an agent stays at the charging station.

4.2. Conditions of Q-learning with Distributed Qtables

Table 2 shows the setting of distributed Q-tables, where three sub-Q-tables are prepared for dealing with tasks

#	Input contents	Input value			
1	forward cell	nothing, obstacle, collecting place for			
		agent 1, collecting place for agent 2,			
		trash, charging station			
2	backward cell	the same as "forward cell"			
3	right cell	the same as "forward cell"			
4	left cell	the same as "forward cell"			
5	direction of nearest trash	forward, backward, right, left			
6	direction of charging	forward, backward, right, left			
	station				
7	direction of collecting	forward, backward, right, left			
	place for agent 1				
8	direction of collecting	forward, backward, right, left			
	place for agent 2				
9	the number of holding trashes	0, 1, 2 (max 2)			
10	current energy level	low (less than 30), high (more than 70),			
		middle (other values)			
	Actions				
1	go forward				
2	turn right				
3	turn left				
4	no action				

Table 2. Sub-Q-table setting

table #	Main task	Input # used in each		
		sub-Q-table		
1	for agent 1's benefit	1,2,3,4,5,7,9		
2	for agent 2's benefit	1,2,3,4,5,8,9		
3	Charging energy	1,2,3,4,6,10		

for agent 1's benefit, for agent 2's benefit, and charging energy, respectively. Each agent has its own Q-table (three sub-Q-tables), i.e., the reinforcement learning of the two agents are carried out independently. The learning parameters are set as learning rate α =0.1, discount rate γ =0.9, and ϵ =0.05.

4.3. Simulation results

In this subsection, to confirm the basic effects of the symbiotic relationship, the proposed method with mutualism strategy is compared with the conventional Q-learning, i.e., both agents take Self-improvement strategy.

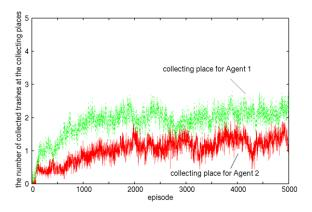


Fig. 5. The number of collected trashes at collecting places for Agent 1 and Agent 2 (Conventional method)

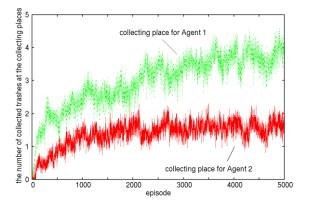


Fig. 6. The number of collected trashes at collecting places for Agent 1 and Agent 2 (Proposed method with Mutualism)

Fig. 5 shows the number of trashes taken to the collecting places for agent 1 and that for agent 2, respectively, obtained by the conventional method. Each line is the average over 20 independent simulations. As the episode goes on, the number of trashes increases, and in 5000th episode, 1.5 trashes are taken to the collecting place for agent 1 and 2.25 trashes are for agent 2. Fig 6 shows the results of the proposed method,

are for agent 2. It should be noted that the number of collected trashes for agent 1 increases without decreasing that for agent 2 (even increasing). Therefore, it is clarified that the proposed method with mutualism strategy can obtain cooperation behavior and show better performance than the conventional method. Next, the contribution of agent 1 and 2 to taking trashes to the collecting places is analyzed. Table 3 shows the data on the number of trashes taken to the collecting places in the final episode. As described before, the proposed method takes 2.10 trashes to the collecting place for agent 1 on average, where the contribution of agent 1, i.e., the number of trashes that agent 1 takes to the collecting place for agent 1, is 1.20, and the contribution of agent 2, i.e., the number of trashes that agent 2 takes to the collecting place for agent 1, is 0.90. Therefore, we can find that both agent 1 and 2 contribute to the benefit of agent 1. Q learning takes 1.50 trashes to the collecting place for agent 1 on average, where the contribution of agent 1 is 1.50 and that of agent 2 is zero, which means that only agent 1 contributes to the agent 1's benefit. Next, the number of trashes taken to the collecting place for agent 2 is analyzed. The proposed method takes 3.90 trashes on average, where the contribution of agent 1 is 1.95 and that of agent 2 is 0.90. Therefore, we can also find that both agents contribute to the benefit of agent 2. Q learning takes 2.25 trashes, where the contribution of agent 1 is 0.25 and that of agent 2 is 2.00, which shows that agent 1 contributes to the benefit of agent 2 only a little, and agent 2 contributes to its own benefit only.

5. Conclusions

In this paper, a novel reinforcement learning algorithm based on symbiotic relationships is proposed, where symbiotic vector is introduced to represent various kinds of relationships. In the simulations, the

	The number of trashes taken for agent 1			The number of trashes taken for agent 2		
	Total	Contribution of agent 1	Contribution of agent 2	Total	Contribution of agent 1	Contribution of agent 2
Proposed method	2.10	1.20	0.90	3.90	1.95	1.95
Q learning	1.50	1.50	0.00	2.25	0.25	2.00

Table 3. Data on the number of trashes taken to the collecting places in the last episode

where 2.1 trashes are taken for agent 1 and 3.9 trashes

effectiveness of the proposed method with mutualism strategy has been shown. By considering not only the

S. Mabu, M. Obayashi and T. Kuremoto

benefit of the self-agent, but also that of the other agents, cooperative behaviors emerged. In the future, other combinations of symbiotic relationships will be considered to analyze the emerging behaviors, and moreover, multilateral relationships will be also considered to build simulation models dealing with real situations of cooperation or conflict between agents.

References

- 1. Ken Binmore, *Game Teory: A Very Short Introduction* (Oxford Uniersity Press, 2007)
- 2. D. J. Watts, S. H. Strogatz, Collective dynamics of smallworld networks, *Nature*, **393** (1998) 440-442.
- 3. L. Margulis, The Symbiotic Planet, Contact, (1999).
- T. Eguchi, K. Hirasawa, J. Hu, and N. Ota, A Study of Evolutionary Multiagent Models Based on Symbiosis, *IEEE Trans. on Systems, Man, and Cybernetics, part B*, (36) 1, (2006).
- J. Y. Goulermas and P. Liatsis, Hybrid symbiotic genetic optimization for robust edge-based stereo correspondence, *Pattern Recognition*, (34), (2001) 2477–2496.
- J. Y. Goulermas and P. Liatsis, A collective-based adaptive symbiotic model for surface reconstruction in area-based stereo, *IEEE Trans. on Evolutionary Computation*, (7) 5, (2003), 482–502.
- 7. C. P. Pieters, Symbiotic networks, in *Proc. of the IEEE* Congress on Evolutionary Computation, (2003) 921–927.
- 8. R. E. Bellman, *Dynamic Programming*, (Princeton University Press, 1957).
- 9. R. S. Sutton, A. G. Batro, *Reinforcement Learning An Introduction -*, (1998).
- 10. R. Pfeifer, and C. Scheier. *Understanding intelligence*, (MIT press, 1999).